

OSIsoft_®

REGIONAL SEMINAR

The **Power** of **Data**

THRIVING
IN A
WORLD OF
CHANGE



Gaining and Sharing Insights Across the **Enterprise from Anywhere**

Presented by Teresa Young, Field Service Engineer



A recent study at MIT showed that organizations relying on data to make decisions performed at rates 4-6 % higher than their peers.*

*Erik Brynjolfsson, MIT Professor

Sharing Insights Across the Enterprise

Operational **insights** are discovered frequently throughout your business...





















...but is everyone able to **share** their discoveries **quickly**, **easily** and **effectively**?



PI Visualization Suite

- Gives every tool at your fingertips
- To fit your needs
- And facilitate

 enterprise-wide
 collaboration



The PI System Client Tools

- PI Coresight for ad hoc analysis and collaboration with mobility
- PI ProcessBook for display building and monitoring
- PI DataLink for analysis and reporting
- PI WebParts for enterprise-wide collaboration
- PI Manual Logger for manual data collection





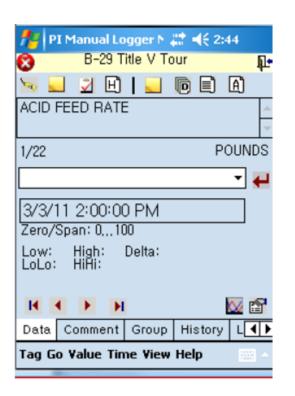
- Manual entries are oftentimes crucial
- Centralized configuration based on tours and rounds
- Available on computers and mobile devices (Windows Mobile)



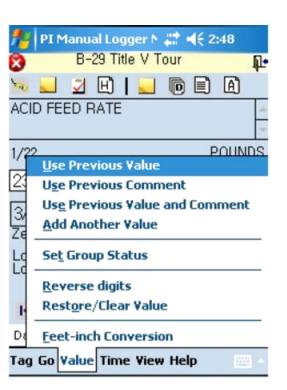


Case Study – Eastman Chemical

EASTMAN



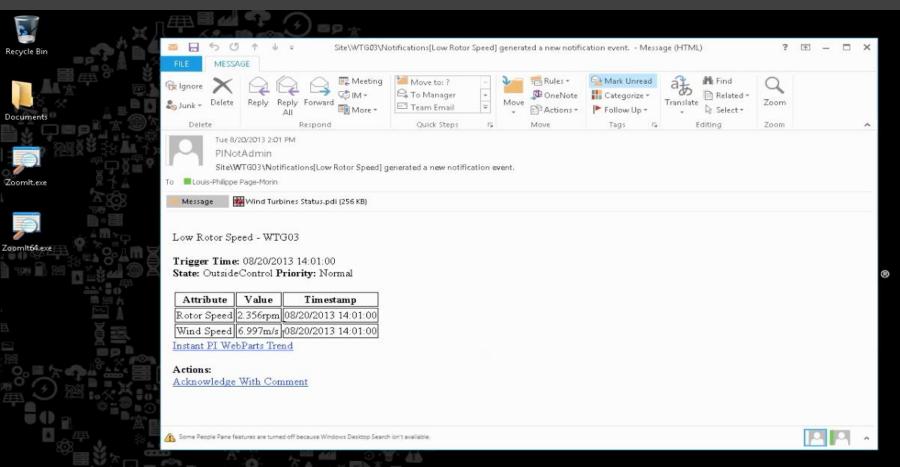





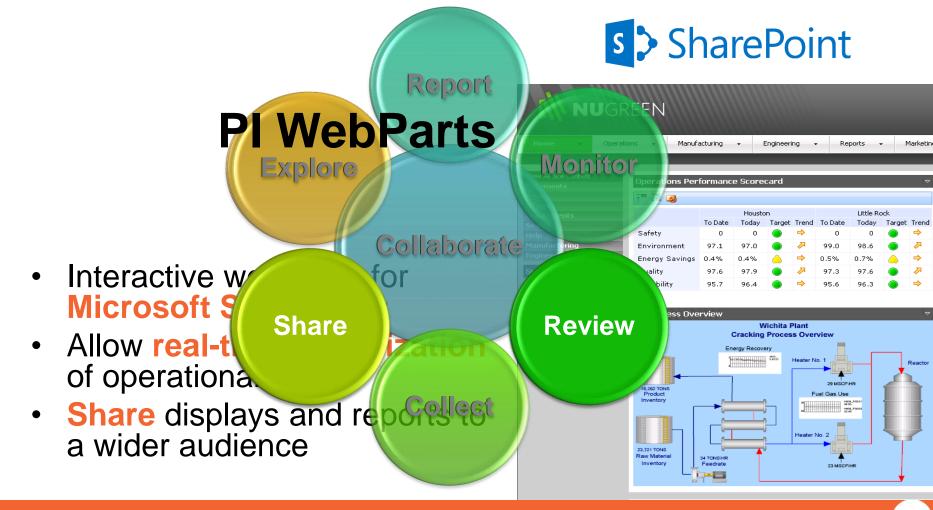




PI Notifications and Visualization Tools







SharePoint Louis-Philippe Page-Morin -Newsfeed SkyDrive Sites

BROWSE PAGE 





Home

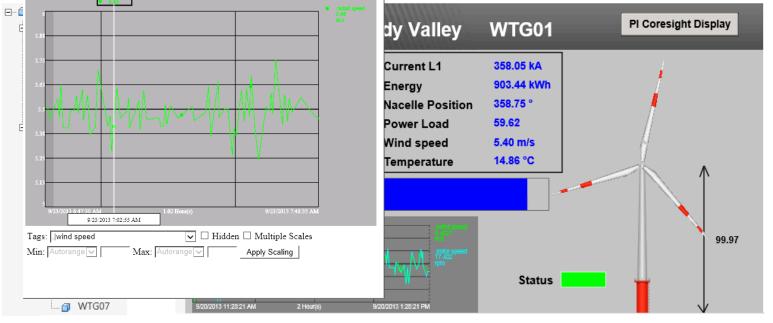
Documents

Site Contents

EDIT LINKS







SharePoint Newsfeed SkyDrive Sites Louis-Philippe Page-Morin -

BROWSE

PAGE

Sandbox EDIT LINKS

NuGreen Energy ©

PI DataLink Reports in **Microsoft SharePoint**

15

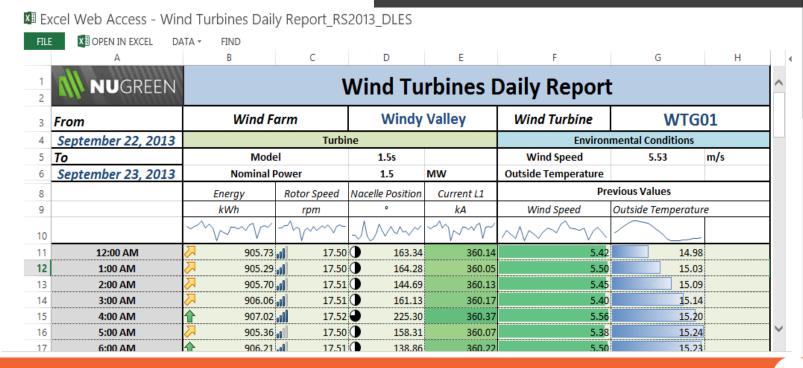
SHARE
 ☆ FOLLOW

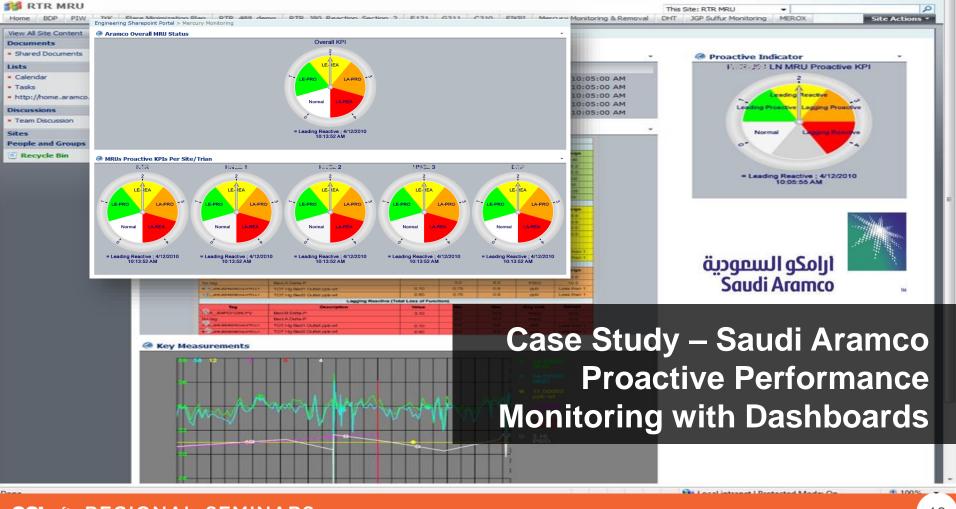
Home

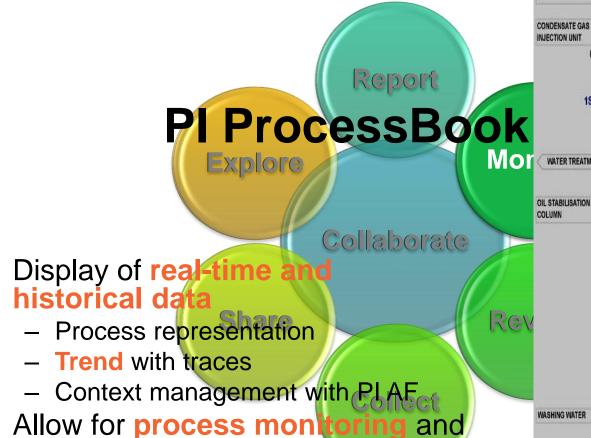
Documents

Site Contents

EDIT LINKS







V-0311 0201LSAL0311 02 0201LSAL0311_03 **1ST STAGE SEPARATOR** 0201SDV0311 04 0201SDV0311 03 E-041 WATER TREATMENT 100.00 % 0201LIC0311_01 0201LIC0311 04 OIL STABILISATION COLUMN **1ST STAGE DESALTER** 0201PI1211 02 0201LSAH1211_02 11.46 Bar G 38.00 % V-1211 0201LSAL1211_02 5.25 % 0201DPIC1211 01 0201SDV1211_01 0201FX1212 01 0201P1213/14_01 0201SDV1211 02 0201FIC1211 01 WASHING WATER 72.00 % 0201FIC1211 03 44.43 % 0201LIC1212_01

0201LSAH0311 03

54.18 %

37.62 %

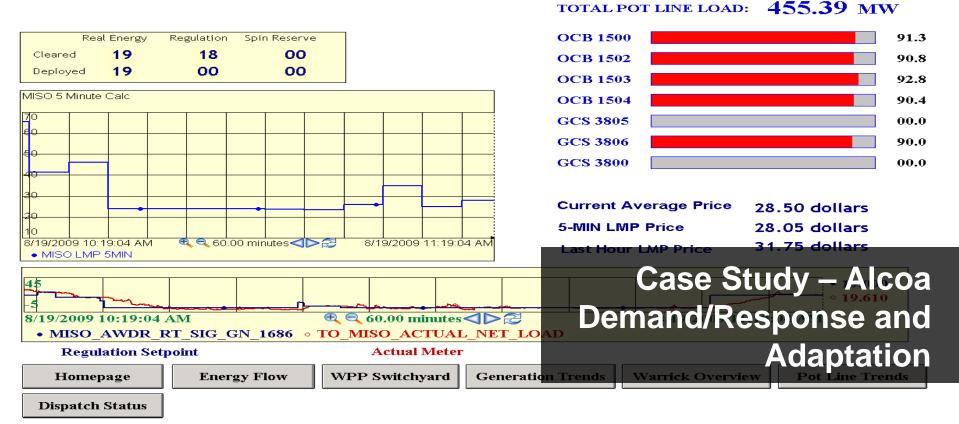
DENTURATION UNIT

review of problematic events

94.12



Demand Response Overview



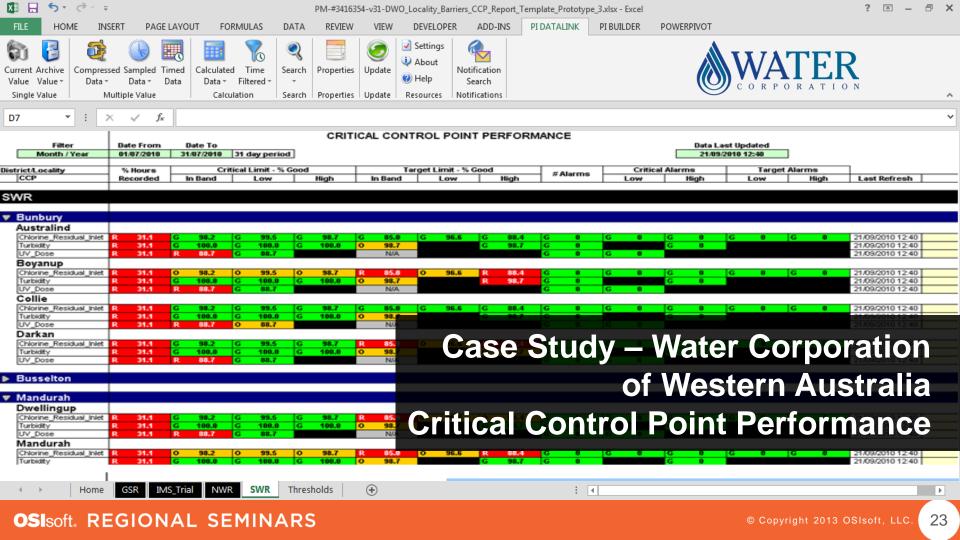


Pl Data Link Explore

Collaborate

- Allows summary calculations and filtering of the data
- Enhances PI System Data with access to Microsoft Formeton reporting features

		А	В	С	D
	1	Début	5/27/2010 13:40		
	2	Fin	5/28/2010 13:40		
W	3				
	4	Date	BA:CONC.1	BA:LEVEL.1	BA:TEMP.1
	5	27-May-10 13:51:28	43.8035583\$	88 0.69	5.41
	6	27-May-10 13:51:58	0	88 0.00	0.00
	7	27-May-10 14:07:28	5.801473618	12.40	▼ 10.64
	8	27-May-10 14:19:58	18,39671898	21.03	20.03
	9	27-May-10 14:45:58	25.30 208397	39.79	45.05
	10	27-May-10 14:55:28	40.00126648	33.46	— 28.58
	11	27-May-10 15:12:28	42.83501058	88 0.65	0.83
L	12	27-May-10 15:12:58	0	88 0.00	▼ 0.89
	13	27-May-10 15:27:28	5.907530308	10.27	1 0.69
L	14	27-May-10 15:42:28	20.59512711	22.60	— 20.78
	15	27-May-10 16:06:58	27.59270096	37.20	42.05
	16	27-May-10 16:13:28	39.76164246	35.06	
	17	27-May-10 16:33:28	43.08703995	0.53	▼ 0.92
	18	27-May-10 16:33:58	0	88 0.60	0.98
	19	27-May-10 16:50:58	6.635637283	13.87	▼ 13.76
	20	27-May-10 17:06:58	19.4419651	24.95	 20.57
	21	27 Mar. 10 17:20:E0	25 20210265	00 2714	22 04



PI DataLink 2013 & Microsoft Excel 2013

- PI DataLink 2013
 - PI AF support with the new
 PI System Search engine



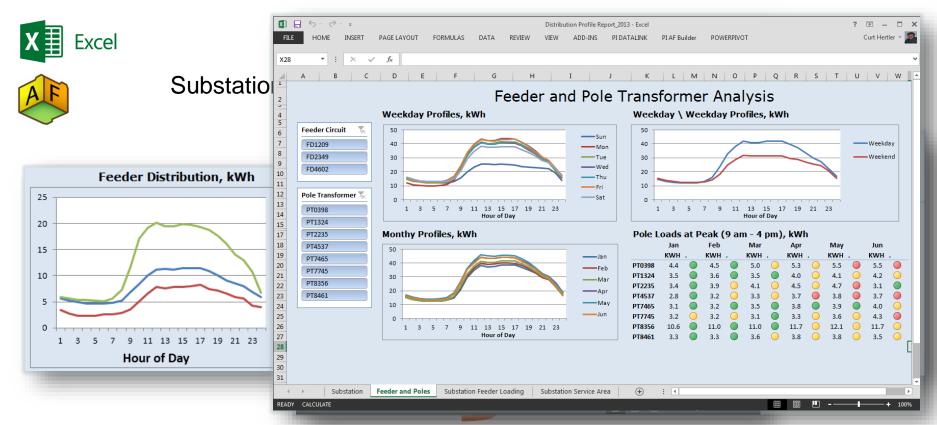
- Microsoft Excel 2013
 - Business Intelligence (BI) tools are integrated
 - Microsoft PowerPivot
 - Microsoft Power View

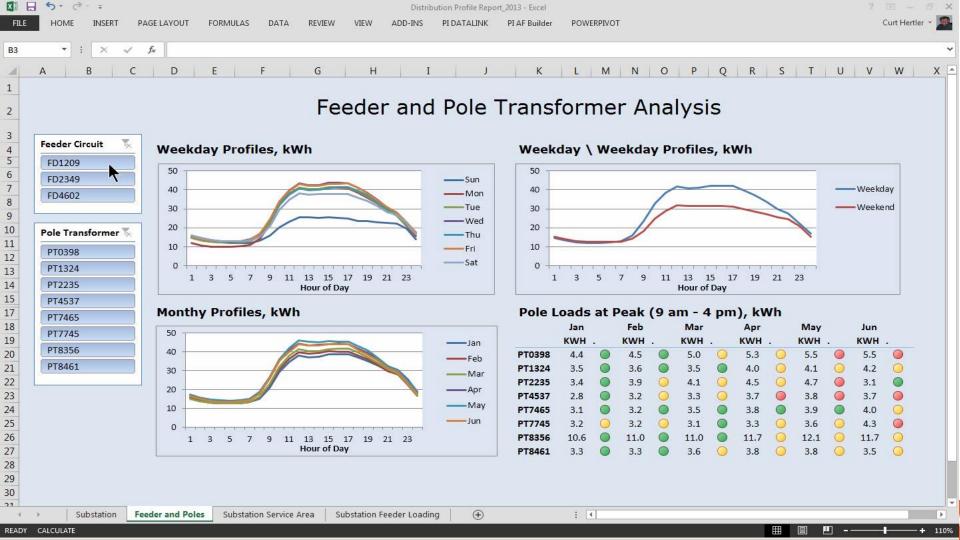






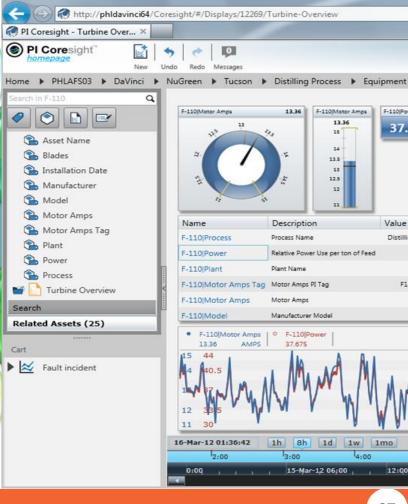
Demand Profiling and Grid Analysis





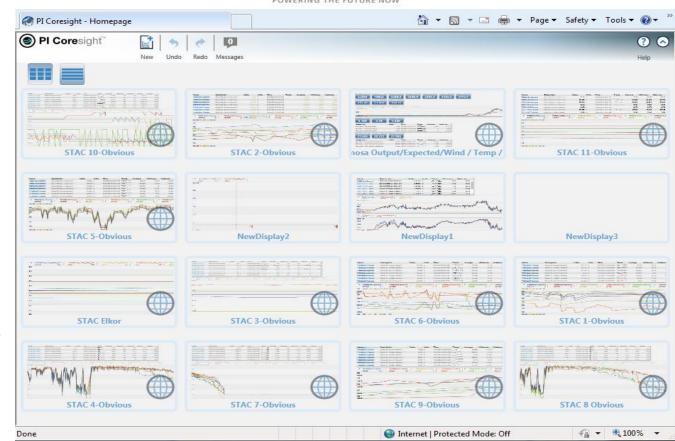


- Modern Web based visualization tool
- Facilitates ad hoo analysis
- Instantaneous learning
- Software with a fast release collect cycle to fit your needs
- No client-side installation




Benefits of PI Coresight at AMONIX

- Minimal learning curve
- Rapid trend analysis
- Leveraging PI AF structure and data







Your needs are evolving:

- Remote access
- Access at any time
- Self-service usage

Mobility and the PI System

- Mobile PI Coresight application for the iPad and the iPhone now available!
 - Native application
 - Free download on the Apple
 App Store™
 - Test it now with sample data





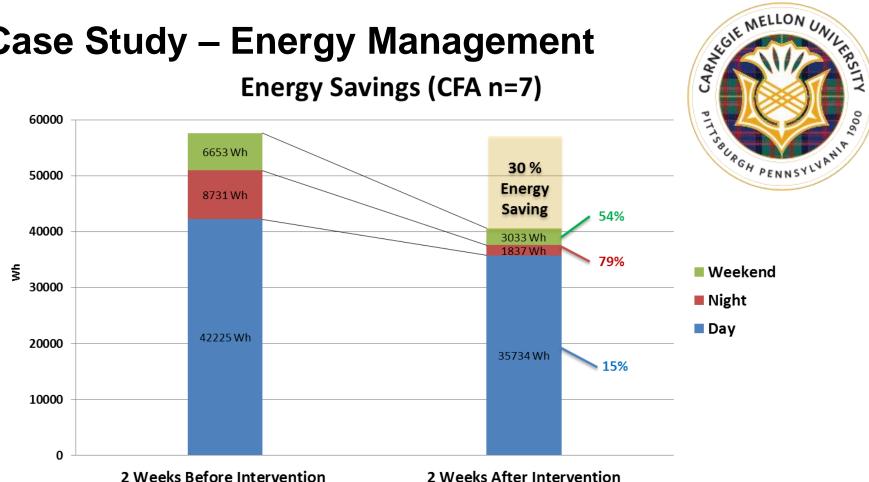






Case Study – Energy Management

Energy Savings (CFA n=7)



Support for iPad and iPhone





Support the Devices you Use

How can you tell now what every team member will use...

tomorrow...

next week...

especially next year!



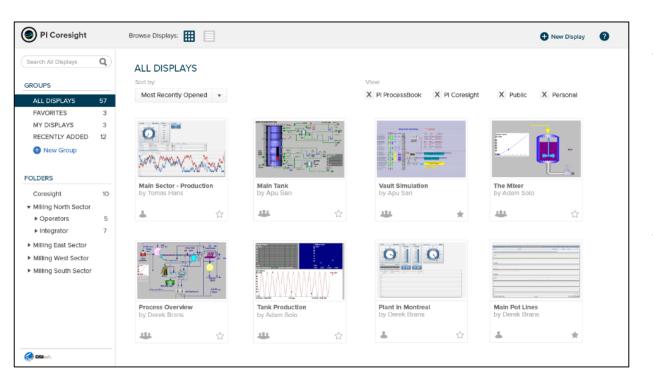
Collect Data with Different Devices



- Browser interface is device agnostic
- Simplified screen
- Android phone & tablet
- iPhone and iPad
- Any modern browser (HTML5 support)



View PI ProcessBook Content on Different Devices



- **Browse** PI ProcessBook displays the same way as PI Coresight
- Any modern browser (HTML5 support)

PI Visualization Suite Benefits

- Access to the data in the format you want reduces the time to insight
- Access to the data when and where you want facilitates collaboration and sharing of insights
- All visualization tools to any user gives the right tool for the job at the right time





Questions

Please wait for the microphone before asking your questions



State your name & company





Teresa Young

tyoung@osisoft.com

Field Service Engineer

OSIsoft, LLC