ENBRIDGE The Value of SCADA Data

Mark Michalski

What is PI worth???

ENBRIDGE PIPELINES INC. AUTHORITY FOR EXPENDITURE

Continued reliance on the pilot system will result in the need for further customization and burdening of the existing system that will result in further data integrity errors as well as limit the number of users and limit business areas from achieving the requirements noted above.

APPROVED CAPITAL BUDGET

SUMMARY OF ESTIMATED COSTS TOTAL AFE DIRECT COSTS PROCESSING FEE AFLIDC PREVIOUS THIS APPROPRIATION/ AFE REVISION

AFE No.: 20001134XXX Page 3

> TOTAL AFE

INITIATED:	Int Parts	03/27/2000	APPROVED:	Danny O.	Sumores 0. 2 0512412	3/29/0
REVIEWED:	An Mitter 2	(date)	APPROVED:	umet	(d)	1-03
	print and or	(date)	- Ali		Thege a	ne) 3-3\$-05
			/	17		-

Outline

- Intoduction to Enbridge
- Pressures Facing the Energy Industry
- Evolution of PI at Enbridge
- SCADA Data Uses
- Future Role of PI
- Benefits of SCADA Data Usage
- Where are we heading?
- Questions???

Liquid Hydrocarbon Pipelines

- 15,000 km of main line pipe, spanning 4000 km
- 31 million barrels of tankage capacity
- throughput of 2 million barrels per day
- 75 different commodities
- 65 different shippers




Gas Transmission & Distribution Interests

- 21.4% Alliance Pipeline
- 45% Vector Pipeline
- Enbridge Consumers Gas
- Enbridge Gas New Brunswick
- 32% Noverco Inc.



SCADA Services

- Responsible for:
 - mainline liquid systems
 - 9 Tank Farms
 - Enbridge Consumers Gas
 - Vector Pipeline
- All controlled from Edmonton, Alberta



Business Pressures

90

Industry Trends

- Incentive Regulation
- Energy industry restructure

Business Pressures

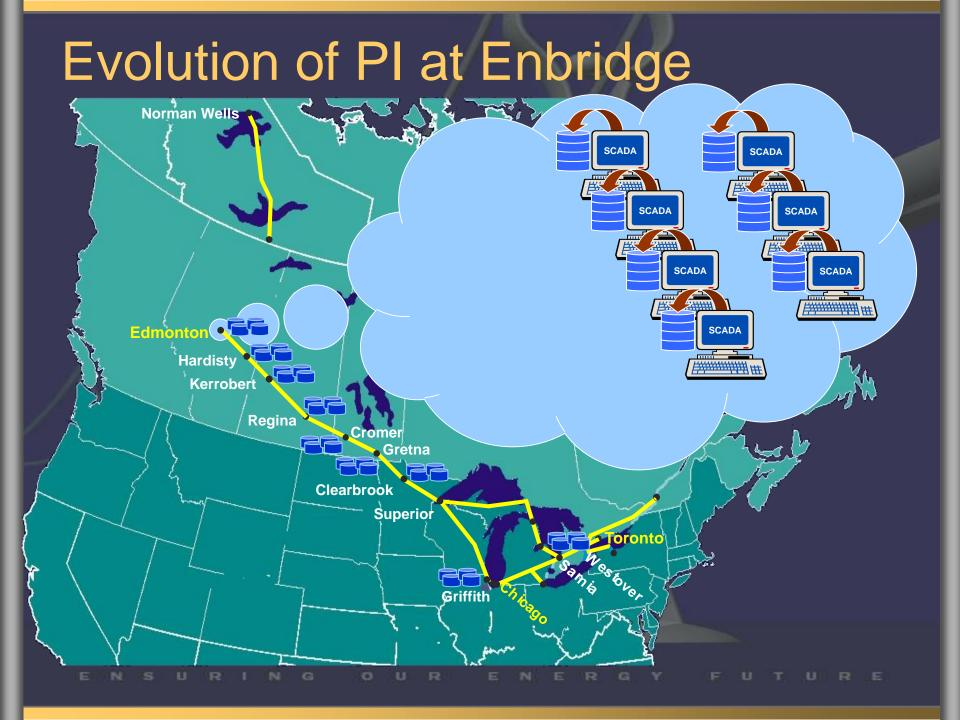
Organizational Growth

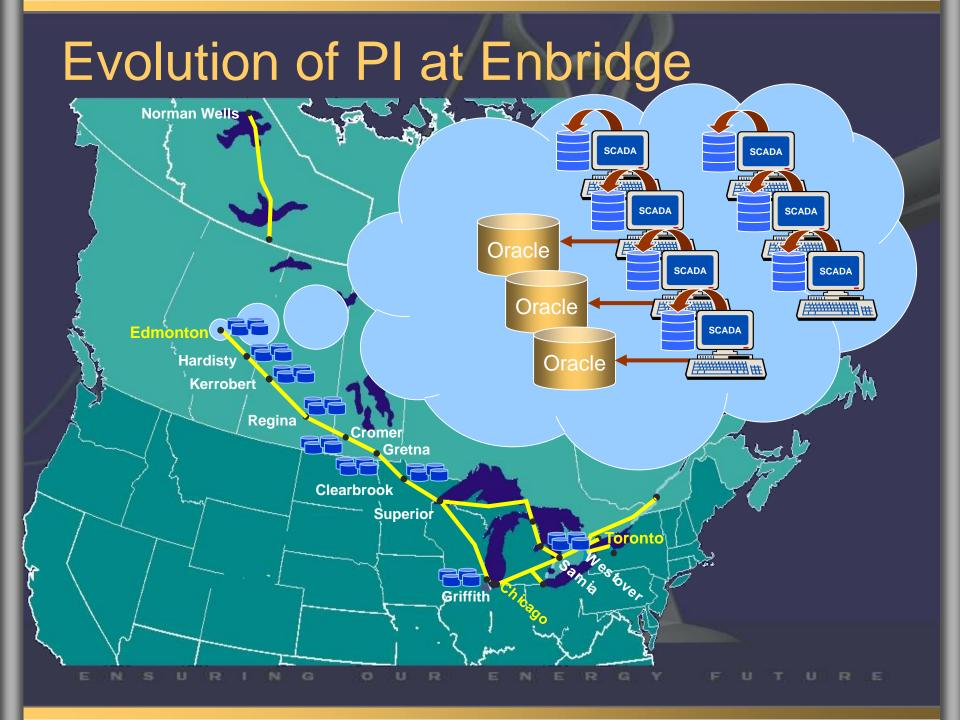
- Mergers & acquisitions
- New development & Investment
- Centralized Control

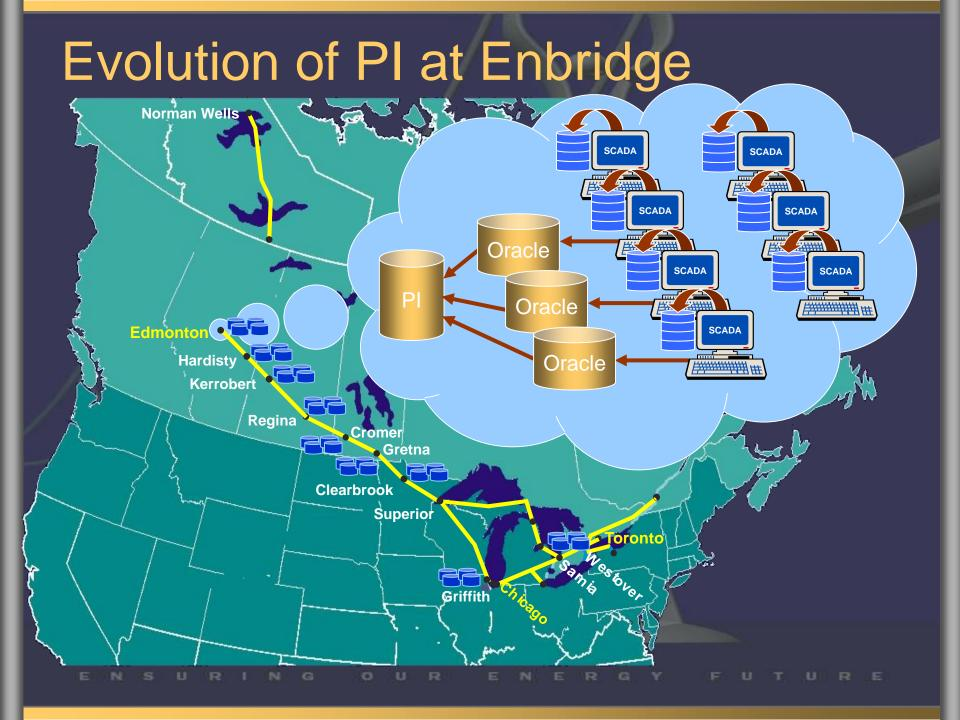
Business Pressures

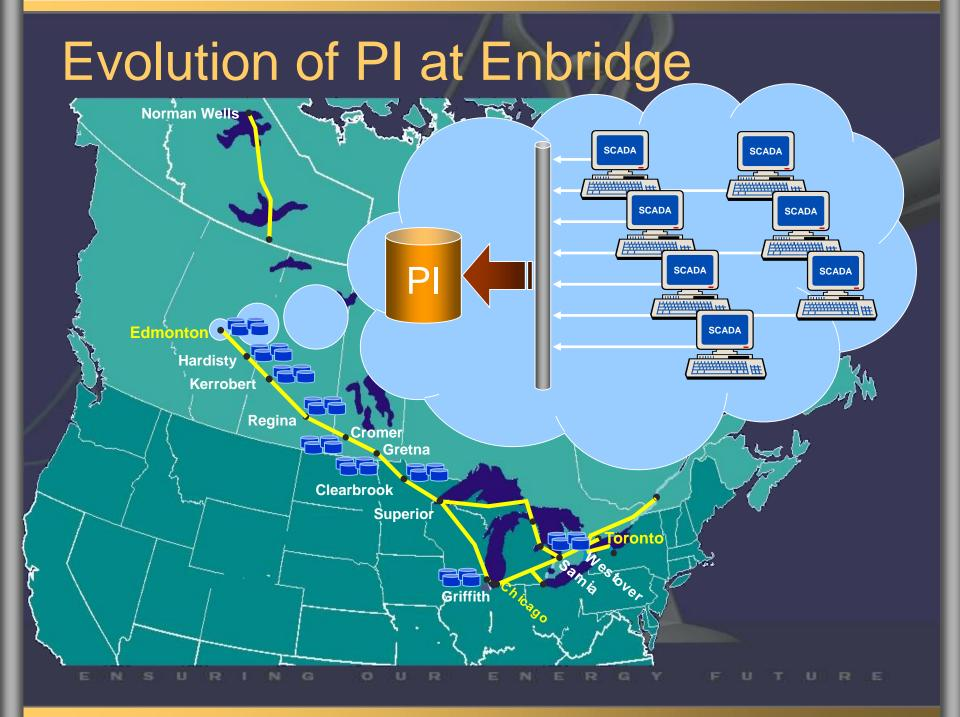
Additional Factors

- More stringent regulations
- Aging pipeline infrastructure
- Rapid evolution of technology







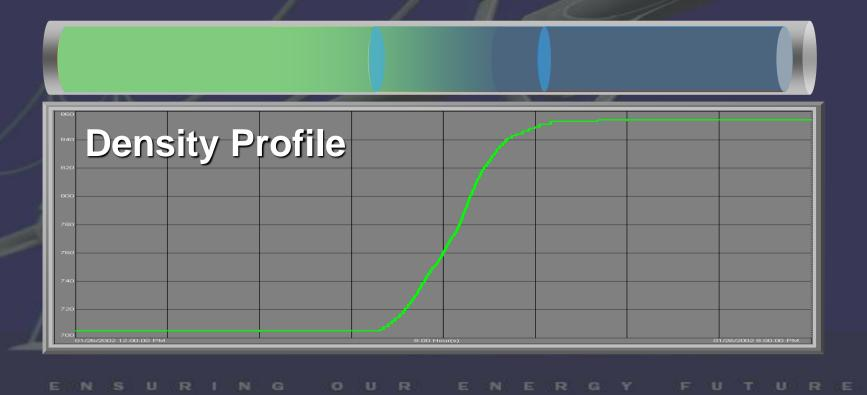


- Operations Monitoring
- Production Accounting
- Event Monitoring
- Asset Management

Operations Monitoring

- Track operating performance against fixed targets
- Analyze why you aren't on target
- Drives innovation

Operations Monitoring: Density Profile Graphical Analysis



Production Accounting



- Quickly & reliably produce
 balances using process data
 and share the results
 throughout the enterprise
- Includes:
 - Incentive Tolling Agreement
 - Energy usage authentication
 - Energy contract negotiations
 - Budget Process

Event Monitoring



- Detect, record and communicate operating events
- Includes:
 - Incident analysis
 - SCADA System Metrics

Asset Management

Preventative Maintenance

- Link with enterprise systems to track maintenance
- link with Enterprise Resource
 Planning systems to deploy
 man power

Future Role of PI


- Publish & Subscribe
- Material Balance System
- SCADA System Metrics
- Wireless SCADA Access
- Web based data access
- Replay incidents on Control System
- Preventative Maintenance

Benefits

- Improved decision-making capability
- Increased flexibility & scalability of SCADA System
- Places SCADA data in the hands of the experts

Where are we headed?

"Pervasive computing is convenient access to relevant information, made readily available anytime, anywhere via mobile phones and other non-PC devices, within home or when travelling - and the ability to act on it wherever, whenever, however"



IBM Solution Partnership Center

Questions???





Mark Michalski Systems Analyst III SCADA Services Enbridge Pipelines Inc. 10201 Jasper Avenue PO Box 398 Edmonton, Alberta, Canada T5J 2J9

Tel: 780.420.8805 Fax: 780.420.8708 mark.michalski@cnpl.enbridge.com



$\mathbf{0}$ rofile ろ

Enbridge Inc.

ENERGY TRANSPORTATION

Liquids Pipelines

- Enbridge Pipelines Inc.
- Enbridge Pipelines (NW) Inc.
- Enbridge Pipelines (Athabasca) Inc.
- Enbridge Pipelines (Saskatchewan) Inc.
- Enbridge Pipelines (North Dakota) Inc.
- Enbridge Pipelines (Toledo) Inc.
- Enbridge (U.S.) Inc.
- Lakehead Pipe Line Partners, L.P. (15.3%)
- Mustang Pipe Line Partners (30%)
- Chicap Pipe Line Company (22.8%)
- Frontier Pipeline Company (43.8%)

Natural Gas Pipelines

- Alliance Pipeline Limited Partnership (21.4%)
- Vector Pipeline Limited Partnership (45%)
- Cartier Pipeline proposed (50%) Other
- AltaGas Services Inc. (40%)
- Aux Sable Liquids Products Inc. (21.4%)

ENERGY DISTRIBUTION

- Enbridge Consumers Gas
 - Gazifère Inc.
 - Niagara Gas Transmission Limited
 - St. Lawrence Gas Company, Inc.

- Noverco Inc. (32%)
 - Gaz Métropolitain and Company, Limited Partnership (77%)
 - Vermont Gas Systems, Inc. (100%)
 - TQM Pipeline and Company, Limited Partnership (50%)
- Enbridge Gas New Brunswick (63%)
- Cornwall Electric

ENERGY SERVICES

- Enbridge Services Inc.
- Enbridge Services (U.S.)
- Enbridge Commercial Services Inc.
- NetThruPut Inc. (52%)

INTERNATIONAL

- Enbridge International Inc.
- Oleoducto Central S.A. (24.7%)
- Enbridge Technology Inc.

CORPORATE

- Global Thermoelectric Inc. (strategic alliance)
- Inuvik Gas Ltd. (33 1/3%)
- Tidal Energy Marketing Inc. (50%)

